

Start injecting with our strongest direct restorative ever*

G-ænial™ Universal Injectable



Welcome to the future

G-ænial™ Universal Injectable is destined to be a game-changer in restorative dentistry. With its unique characteristics it will truly transform the way you work.

World-leading technologies have enabled GC to define a new benchmark composite offering **exceptional strength**, **unsurpassed polishability** and fantastic tooth-blending esthetics. G-ænial Universal Injectable

You will be amazed at how it is both **injectable and shapeable** at the same time. It adapts perfectly to the cavity floor and lets you build, shape and contour while you are injecting – because G-ænial™ Universal Injectable does not slump!


It will also save you time and money because placement is so much faster and you do not waste any material at all – you only use what is needed.

 $Try\ it\ for\ yourself\ and\ embrace\ the\ future!\ You\ will\ never\ look\ back.$

Exceptional Strength and Wear Resistance

Our strongest direct restorative ever*

GC's world-leading filler technologies have allowed us to develop an injectable material that is significantly stronger than most conventional paste composite materials. It's a new paradigm in thinking that a composite with a more flowable consistency is actually your strongest option!



3 Steps in 1 -Shape and Contour as You Inject

Inject, shape & contour all at once

Because G-ænial™ Universal Injectable doesn't slump or string, you have total control to adapt, shape and contour as you inject for fast, effortless restorations. It will adapt perfectly to the cavity floor and allows you to easily build contours, cusps and even proximal walls.

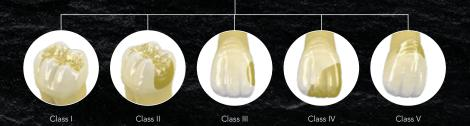






Unsurpassed
Polishability
with Beautiful
Esthetics

Universal Application for all Cavity Classes Faster
Placement
Time with No
Waste

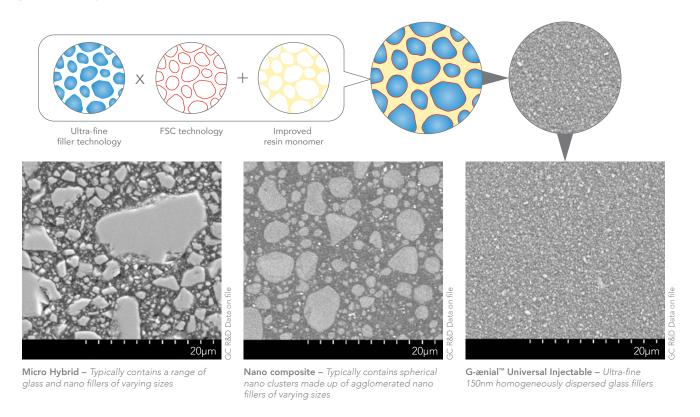


3ⁱⁿ**1** Technologies



World-leading innovation and technology

Our latest Full-Coverage Silane Coating (FSC) technology makes it possible to homogeneously and densely disperse ultra-fine 150nm fillers in the improved resin monomer matrix giving unparalleled strength, durability and energy-absorbing resilience with high radiopacity (252% Al).



Innovative syringe design delivers with ease & no slumping

With effortless extrusion, our new syringe is a joy to use - and the bendable tips make precise delivery easy.




3in1 Benefits



Superior strength, wear resistance and polish retention

G-ænial™ Universal Injectable's high-density structure not only provides exceptional strength, but also greater wear resistance, unmatched high polish retention and high resistance to discoloration for long-lasting esthetics.

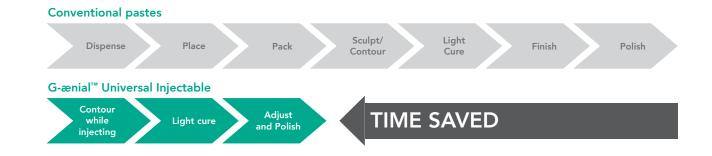


3ⁱⁿ1 Savings



Save time, save material, save stress

With far fewer steps than conventional composite, the time savings for restorations are significant. G-ænial™ Universal Injectable also eliminates waste. You only use what you need! And because G-ænial™ Universal Injectable doesn't string or slump the whole process is easier and the end result is less stress in your day.



Case Studies

Class II restoration



1. Removal of the old restoration and caries removal.



2. Undercuts can easily be reached thanks to the bendable tips.



3. Building the proximal wall using the enamel shade JE.



4. Removal of the sectional matrix after building the wall.



5. A class I procedure can now be followed; the dentin layer is created with the A4 shade.



6. Final situation after finishing and polishing of

Full-incisal build up and cervical restorations with single shade



Pre-operative showing lower incisal wear and cervical lesions requiring conservative restorations.



2. Full build up and VDO increase of lower incisors using a single shade and cervical lesions requiring restorations.



3. Final conservative management of different types of restorations using a single shade.

Management of early worn dentition



Early wear evident on 40-year old patient needing conservative management.



2. Old composite restorations removed and teeth micro-etched. Build up and restorations on the occlusal surface using alternate teeth technique.



3. Final restorations using a single shade injection technique, shade A1.

nthony Mak – Australia

Injection moulding technique



1. Model with wax-up of the desired tooth shape.



2. An impression tray is filled with EXACLEAR $^{\!\scriptscriptstyle{\text{TM}}}$



3. The desired shape is copied. The mould can be easily removed from the impression tray and the model.



 Holes are drilled in the EXACLEAR™ mould through which the composite will be injected.



5. Etching the enamel.



6. Application of the adhesive (G-Premio $\mathsf{BOND}^\mathsf{TM}$).



7. Injection of the composite into the mould. This process is repeated for each tooth.



8. Finishing the vestibular and palatal margins.



9. Finishing the approximal margins.



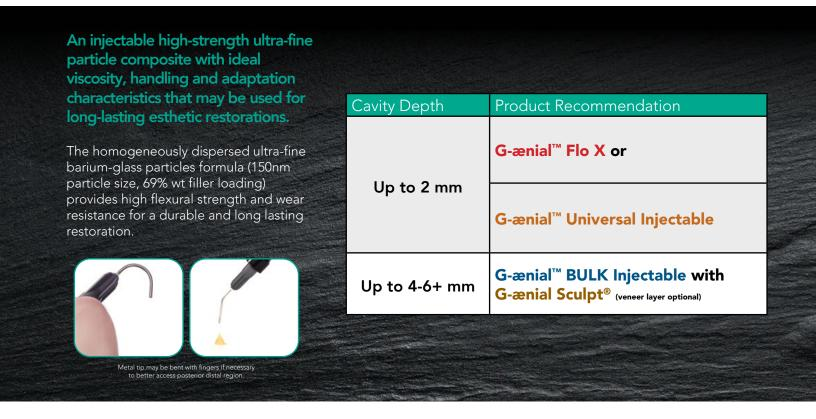
10. Polishing the composite restorations.



11. Result after polishing.



12. Smile after treatment.



G-ænial[™] Universal Injectable features high flexural strength, for protection against chipping and fracture, and outstanding wear resistance for excellent durability and gloss retention.





G-ænial™ Universal Injectable Syringe Refills

Contains: Two 1.7g (1.0mL) syringes, $\overline{10}$ long dispensing tips and $\overline{10}$ short dispensing tips.

G-ænial™ Universal Injectable Unitip Refills

425000 Unitip APPLIER II